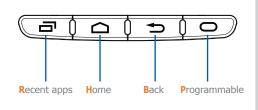


Menu keys



Recent apps key

• Tap to open the list of recent apps.

Home key

- Press to return to the Home screen while running apps
- Press to return to the Home screen from other screens
- Press and hold to launch internet

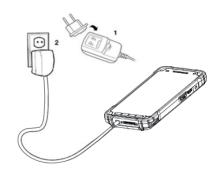
Back key

• Tab to return to the previous screen or to close current screen (dialog box, option menu, notification panel, etc)

Programmable key

- Press to set functions on keys
- Press to create shortcut of programs

Charging the battery

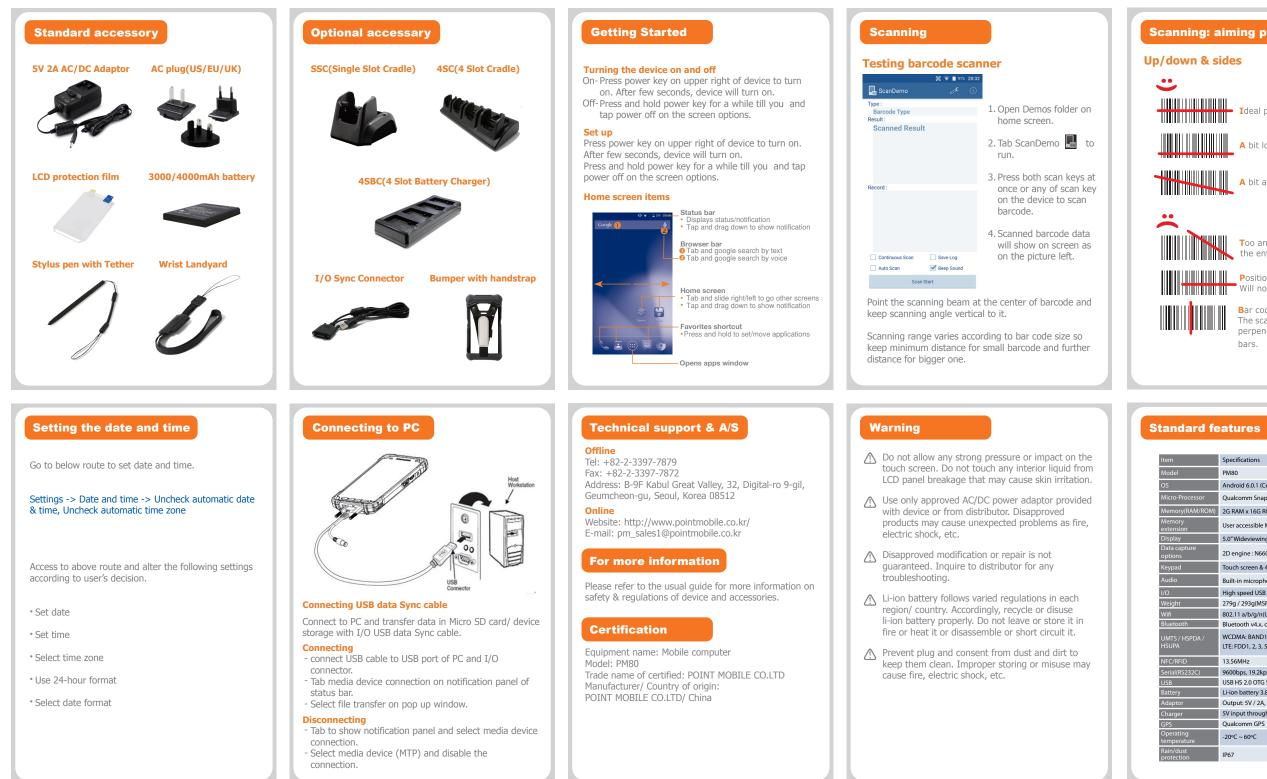


Insert plug on AC/DC Adaptor and connect to electric socket to charge.

LED indicator on upper left of device shows red light while charging and it turns to green light when the device is fully charged.

<Caution>

- Use only items provided in your purchase for charging.
- You can also charge the device with optional accessory, cradle



Scanning: aiming pattern

Ideal position.

A bit low - will read correctly



A bit angled - will read correctly



Too angled - cannot read the entire bar code.

Positioned too far to the right. Will not read entire bar code.

Bar code will not be read. The scanner should be positioned perpendicular to the bar code bars.

	Specifications
	PM80
	Android 6.0.1 (Certified GMS approval)
	Qualcomm Snapdargon Quad Core up to 1.4GHz
M)	2G RAM x 16G ROM(Nand)
	User accessible Micro SD memory card slot.
	5.0" Wideviewing angle IPS(1280 X 720 pixels)
	2D engine : N660X
	Touch screen & 4 physical keys
	Built-in microphone and speaker
	High speed USB 2.0 from cradle (or I/O cable)
	279g / 293g(MSR model) with battery
	802.11 a/b/g/n(Up to 150Mbps), CCX v4
	Bluetooth v4.x, class2
	WCDMA: BAND1, 2, 5, 6, 8, 19
	LTE: FDD1, 2, 3, 5, 7, 8, 17, 20
	13.56MHz
	9600bps, 19.2kpbs, 38.4kbps, 57.6kbps, 115.2kbps
	USB HS 2.0 OTG Support via I/O connector
	Li-ion battery 3.8V / 3000 mAh / 11.4 Wh
	Output: 5V / 2A, Input: 100-240V~50/60Hz 0.4A
	5V input through DC port.
	Qualcomm GPS
	-20°C ~ 60°C
	IP67

Resetting the device

Reboot

Press and hold power key for 3 seconds and select Reboot on options to reboot the device.

Settings -> back up and reset -> Factory reset -> Reset phone

Factory reset

Follow the process by tapping next button to complete factory reset.

<Caution>

• Back up all data - personal, application settings, account information and etc. before performing factory reset as it causes all data delete.

Wireless Specification (Frequency)

WLAN

- 802.11b/g/n : 2412~2472MHz
- 802.11a/n: 5180~5240, 5260~5320, 5500~5620, 5745~5805MHz

Bluetooth

• BT4.x + BR/EDR + BLE: 2402~2480MHz

WCDMA

• Band 1 (TX): 1920~1980MHz, (RX): 2110~2170MHz

LTE

- Band 1 (TX): 1920~1980MHz, (RX): 2110~2170MHz
- Band 3 (TX): 1710~1785MHz, (RX): 1805~1880MHz
- Band 5 (TX): 824~849MHz, (RX): 869~894MHz
- Band 7 (TX): 2500~2570MHz, (RX): 2620~2690MHz
- Band 8 (TX): 880~915MHz, (RX): 925~960MHz

Allowed to use in all area. Please use the device at 1 cm or more distance away from your body.